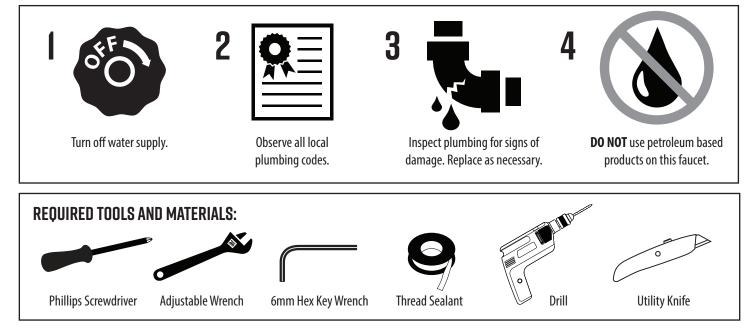


## FREESTANDING TUB Rough-in Valve Installation

Model #: 10123



## **BEFORE YOU BEGIN YOUR INSTALLATION:**

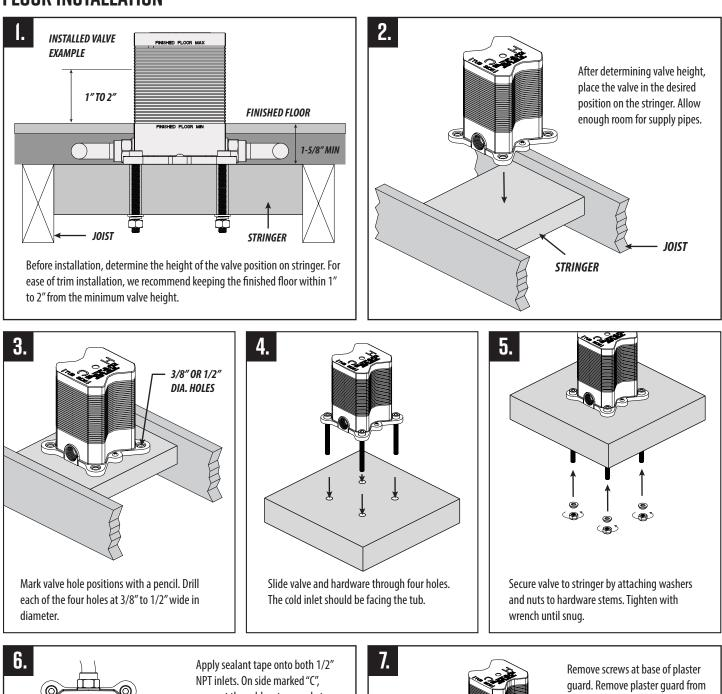


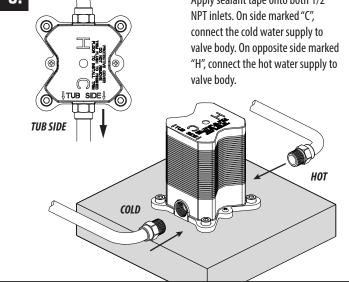
WARNING: Cancer and reproductive harm - see www.P65Warnings.ca.gov

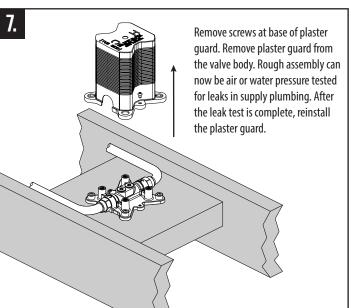
## **IMPORTANT!**

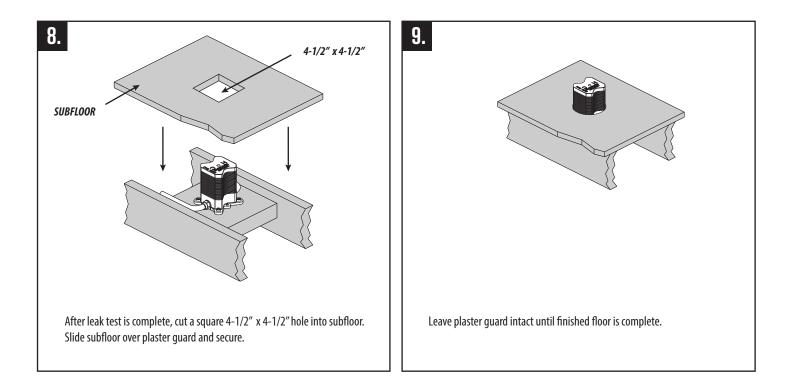
- Read these instructions and plan the installation before beginning.
- Risk of product damage. Do not apply direct heat to the valve. Excessive heat will damage the plastic components and plaster guard.
- Do not remove the plaster guard until instructed to do so.
- A hot and cold water supply is required for this valve.
- Component location, spacing, and situational requirements can vary.

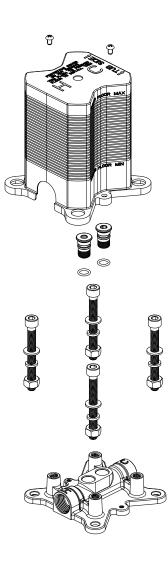
## **FLOOR INSTALLATION**













1-888-304-0660 • 951-304-0520 www.waterstoneco.com VEN-038-10123 Rev. A